



Investor Presentation November 2015



GROWING TOGETHER

Safe Harbor

This presentation and the accompanying slides (the "Presentation"), which have been prepared by Balkrishna Industries Limited (the "Company"), have been prepared solely for information purposes and do not constitute any offer, recommendation or invitation to purchase or subscribe for any securities, and shall not form the basis or be relied on in connection with any contract or binding commitment whatsoever. No offering of securities of the Company will be made except by means of a statutory offering document containing detailed information about the Company.

This Presentation has been prepared by the Company based on information and data which the Company considers reliable, but the Company makes no representation or warranty, express or implied, whatsoever, and no reliance shall be placed on, the truth, accuracy, completeness, fairness and reasonableness of the contents of this Presentation. This Presentation may not be all inclusive and may not contain all of the information that you may consider material. Any liability in respect of the contents of, or any omission from, this Presentation is expressly excluded.

Certain matters discussed in this Presentation may contain statements regarding the Company's market opportunity and business prospects that are individually and collectively forward-looking statements. Such forward-looking statements are not guarantees of future performance and are subject to known and unknown risks, uncertainties and assumptions that are difficult to predict. These risks and uncertainties include, but are not limited to, the performance of the Indian economy and of the economies of various international markets, the performance of the tire industry in India and world-wide, competition, the company's ability to successfully implement its strategy, the Company's future levels of growth and expansion, technological implementation, changes and advancements, changes in revenue, income or cash flows, the Company's market preferences and its exposure to market risks, as well as other risks. The Company's actual results, levels of activity, performance or achievements could differ materially and adversely from results expressed in or implied by this Presentation. The Company assumes no obligation to update any forward-looking information contained in this Presentation. Any forward-looking statements and projections made by third parties included in this Presentation are not adopted by the Company and the Company is not responsible for such third party statements and projections.





Pg 4-10: Company Overview

Pg 11-15: Our Performance

Pg 16-17: Advantage Bhuj, Gujarat

Pg 18-20: Growth Strategies

Pg 21-24: Financials




Company Overview





Balkrishna Industries...



Leading 'Off-Highway Tire" Exporter

BKT is India's Leading player in the Global industry of 'Off Highway Tire (OHT)' Market

Wide and comprehensive product portfolio

Deep understanding of OHT market has led to capabilities to manufacture over 2,200 SKU

Capacities

Achievable capacities of ~300,000 M.T.P.A (post Bhuj)

Global Reach

Sales to over 130 countries through Distribution network in Americas, Europe, India and Rest of the World

Experienced Management Team

Experienced Management Teams across business divisions and verticals with wide knowledge of Global OHT Market

Locational Advantage

India, as Manufacturing base gives us huge competitive advantage in the Global OHT market

Strong OEM Presence

Strong Partnerships with Global OEM's a testimony of our Brand Acceptance & Performance



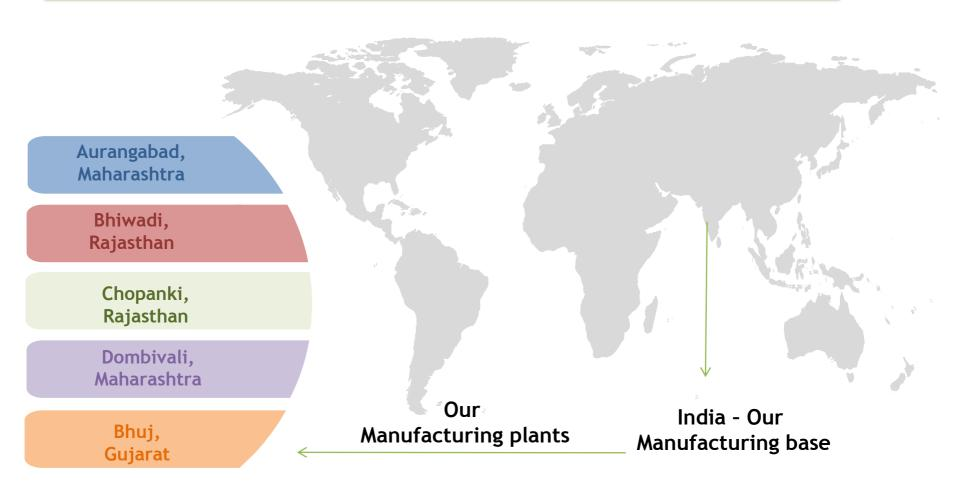
Growing Under the leadership of ...

Focused Promoters with a Global Vision... ...backed by Experienced Team Mr. D M Vaidya Head - Technical Mr. Arvind Poddar Mr. Rajiv Poddar Mr. B K Bansal Chairman & Jt. Managing **Managing Director Director** Head - Finance Visionary with exemplary strategy and decision Mr. K S Ray making capabilities **Head - Manufacturing** Instrumental in 'Dreaming Big' and building an Mr. M S Bajaj **Indian MNC** Head - Commercial Mr. Vipul Shah

Company Secretary

India Production with Global Sales - An Indian MNC





Our 'India' Manufacturing Base is one of the Biggest Competitive Advantage

OTR Tires

BKT GROWING TOGETHER

Applications of our Tires









Cotton Pick Harvester

Tractor

Vineyard Harvester

Pivot Irrigator







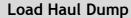


Loader

Regular Dumper

Trailer







Underground Mining



Container Handler



Serving Global OEMs













































Accelerating Growth - R&D & Branding efforts

Continuous investment in R&D

- Investment in R&D is key in complex & evolving global market
- Our R&D centre in Chopanki hosts several laboratories as well as area for rigorous tire testing developing All Steel Radial Tire Prototypes
- We aim to design, develop and produce about 100-120 SKU's every year
- R&D Division has 90 staff members including researchers, engineers, technicians working in different teams and departments across production sites

Strong focus on Branding



BKT is official and exclusive tire manufacturer of Monster Jam and its fleet of Monster Trucks

Its showcases our products & its robustness across difficult terrains

- BKT participates in global trade fairs and exhibitions in the Tire Industry
- It allows us to showcase our innovation and keep our customers/OEMS/
 Distributors abreast of our products and performance





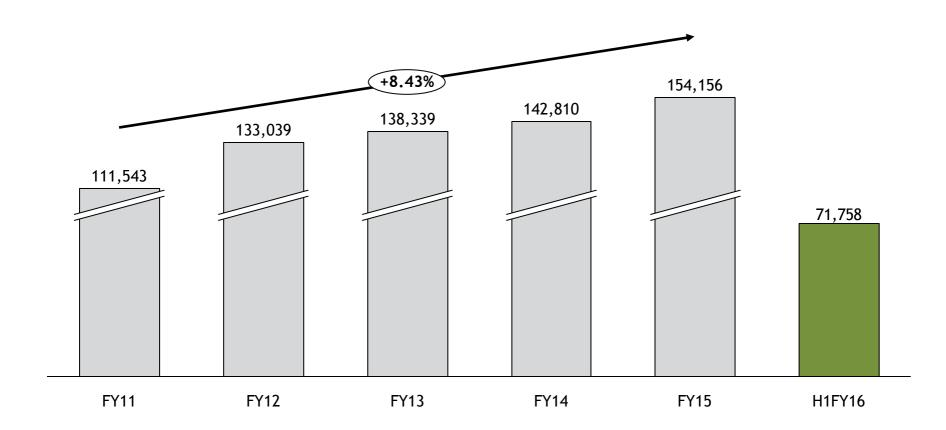
Our Performance





Increasing Sales...

In MT

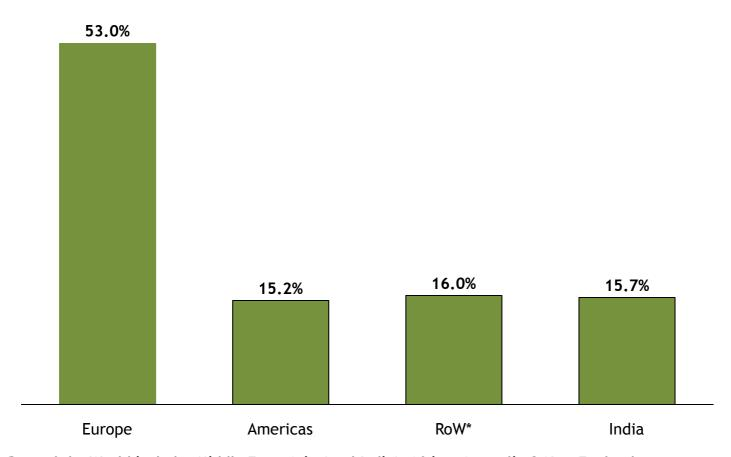


Achieved sustainable sales growth despite challenging Global environment



...with Global Presence...

Geographical Sales - H1FY16

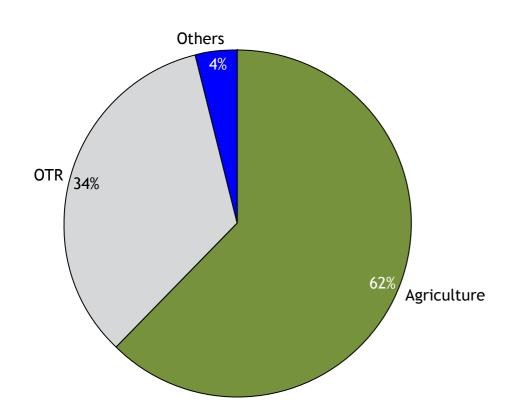


^{*} RoW - Rest of the World includes Middle East, Asia (excl India), Africa, Australia & New Zealand



...across segments...

Segmental Sales - H1FY16



Agriculture

Tractors, Trailers, Farm equipments

OTR

Industrial, Construction & Earth Moving equipments

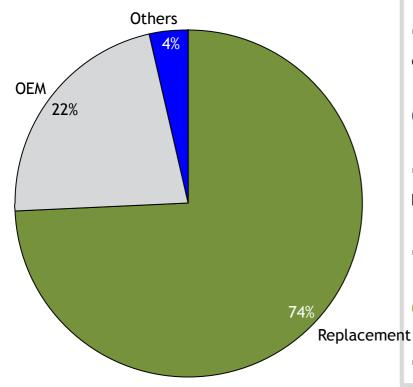
Others

All Terrain Vehicles, Lawn & Garden vehicles



...through Multi-channel Sales

Sales Channel - H1FY16



Distributors

- Caters to replacement market
- Strong global network through a well diversified distributor network

OEM's


- Penetrating deeper in increasing share of business with existing OEM's
- Forging new relationships to expand OEM base

Others

■Taking advantage of our large SKU strength



Advantage Bhuj, Gujarat





Bhuj Plant - Capacity Ready

140,000 MT p.a. Achievable Capacity

Captive Power
Consumption of
20MW Co-Gen Plant

Opportunity to cater to larger OTR Market Proximity to Port -Lower Freight Cost

Better Product Mix

Significant
Operating Leverage

With Bhuj Plant, BKT can Double Global Market Share in 3-4 years time

With Bhuj commercialization, BKT has 300,000 MT p.a. achievable capacity over 4 locations in India



Bhuj - Game Changer









At 20-25% Capacity Utilization, Bhuj Plant will be breakeven at EBITDA Level



Growth Strategies





Key Competitive Advantages

Low Operating cost vis-a-vis Global Peers

- ✓ Labor intensive business, however India manufacturing leads to considerably low labor cost compared to global peers
- ✓ Lower selling & distributing expenses due to sales by distributor network

Faster Mind to Market Product Roll-out

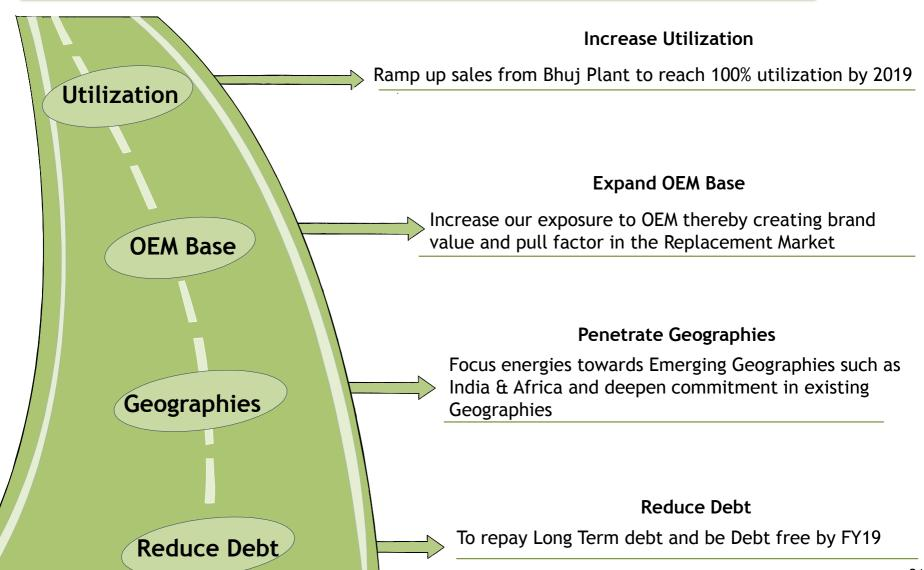
- Strong R&D Team for product development
- ✓ Continuous R&D spend to gain strong foothold in end markets
- ✓ In-house mould facility leads to faster conversion

Flexible Plant Operation & Location

- Maximize utilization of entire basket of more than 2.200 SKUs
- Ensures timely execution of customer's order
- ✓ Proximity of Bhuj Facility to Port coupled with captive power consumption ensures cost efficiency



Roadmap for future growth





Financial Highlights





Financial Highlights - H1FY16

Particulars in Rs.Crs	Q2 FY16 Q2 FY15 YoY %		H1 FY16	H1 FY15	YoY%	FY15	
Sales (MT)	34,333	37,281	-8%	71,758	76,483	-6%	1,54,156
Net Sales	778	875		1599	1822		3,606
Other Operating Income	9	6		13	19		33
Crystallised Exchange (Loss)/Gain related to Sales	9	46		53	47		253
Total Sales Revenue	796	927	-14%	1,666	1,887	-12%	3,893
Raw Material	303	485		707	965		1,860
(Increase) / Decrease in Stock	24	-25		7	-24		16
Employee Expenses	50	45		100	92		187
Power & Fuel	29	33		64	66		132
Other Expenses	143	183		294	342		694
EBITDA	248	207	20%	494	446	11%	1,004
EBITDA Margin	31.2%	22.4%		29.6%	23.6%		25.8%
Other Income	11	1		63	2		11
Interest & Finance Charges	8	13		17	25		42
Net (Gain)/Loss on Foreign Currency Transactions & Translation	0	2		0	2		3
Depreciation	70	60		134	116		238
PBT	181	134		405	306		732
Tax	56	44		128	100		234
PAT	125	90	39%	277	206	35%	498
PAT Margin	15.7%	9.7%		16.6%	14.0%		12.8%
Cash PAT	195	150	30%	411	322		736
Cash PAT Margin	24.5%	16.1%		24.7%	17.1%	·	18.9%

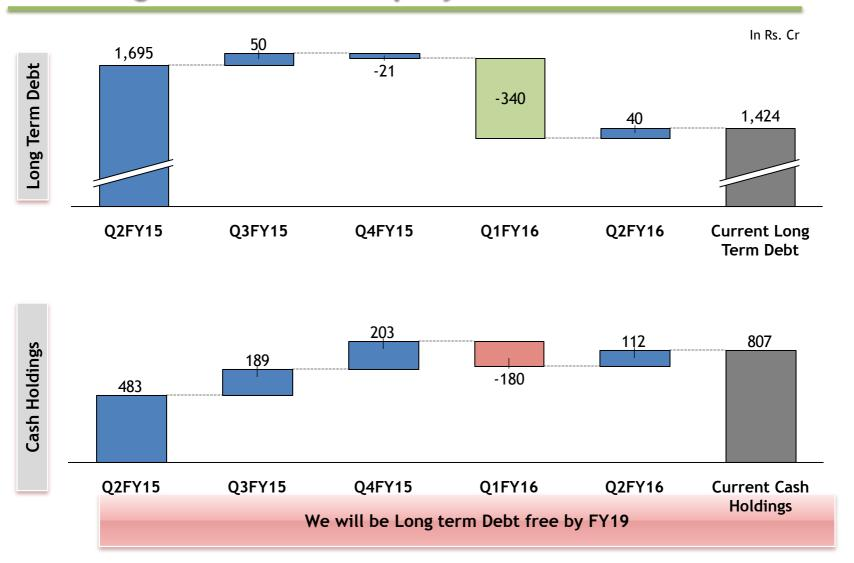


Balance-Sheet as on 30th September 2015

Rs. Crs.	Sep-15	Mar-15	Rs. Crs.	Sep-15	Mar-15
Shareholder's Fund	2,568	2,292	Non-current assets	3,283	3,275
Share capital	19	19	Fixed assets	3,127	3,049
Reserves & Surplus	2,549	2,273	Long-term loans and advances	148	168
Non-current liabilities	1,041	1,549	Non-current investments	8	58
Long term borrowings	825	1,359	Current assets	1,874	2,040
Deferred Tax Liabilities (net)	214	189	Current Investments	778	387
Other non-current liabilities	2	1	Inventories	428	392
Current liabilities	1,548	1,474	Trade receivables	403	602
Short term borrowings	578	633	Cash and bank balances	25	431
Trade Payables	283	380	Short-term loans and advances	239	227
Other current liabilities	687	461	Other current assets	1	1
Total Liabilities	5,157	5,315	Total Assets	5,157	5,315



Net Long Term Debt to Equity at 0.24x





For further information, please contact:

•								
 			_	_	_	 	_	

Balkrishna Industries Ltd.
CIN - L99999MH1961PLC012185
Mr. B K Bansal, Director - Finance
bkbansal@bkt-tires.com

Strategic Growth Advisors Pvt. Ltd. CIN - U74140MH2010PTC204285 Mr. Shogun Jain / Ms. Sanjita Ghosh <u>ishogun@sgapl.net</u> / <u>gsanjita@sgapl.net</u> +91 77383 77756 / +91 77383 59389

Investor Relations Advisors:

www.bkt-tires.com

Company:

www.sgapl.net